Graphic Design – Design the lettering for a new chocolate bar.

Choose a chocolate bar from the list below.

Paradise	Swipe	Sunshine
Skyscraper	Kingbar	Double Trouble
Swirl	Chewy Chimp	Millionaire
Bubbles	Flash	Chockablock
Abracadabra	Barnana	Dizzie
Pluto	Strike	Top Secret
Dragon	Alphabar	UFO
Boom!	Heavenly	Treasure
Zigzag	Goo	Wonky

Complete one or more of these challenges. Try and link the challenge/style of writing to the chocolate bar you have chosen. Create lettering for your chocolate bar.

Challenge Card A



Follow the picture instructions to create 3D-effect letters. Draw the lines lightly so you can rub out the ones you don't need. Practise with different letters until you feel confident with the style.



















Which of the names from the New Chocolate Bars Sheet do you think would be best represented by this style of lettering?



Challenge Card B



Follow the picture instructions to create bubble letters. Draw the lines lightly so you can rub out the ones you don't need. Practise with different letters until you feel confident with the style.




















Which of the names from the New Chocolate Bars Sheet do you think would be best represented by this style of lettering?



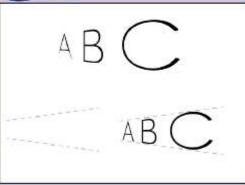


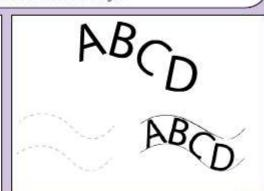
Which of the names from the New Chocolate Bars Sheet do you think would be best represented by this style of lettering?



Challenge Card D

Follow the picture instructions to create letters between lines. Draw the lines lightly so you can rub out the ones you don't need. Practise with different letters until you feel confident with the style.





Which of the names from the New Chocolate Bars Sheet do you think would be best represented by this style of lettering?



Challenge Card E



These words have been represented by using related images as the letters, or part of the letters. Which of the names from the New Chocolate Bars Sheet do you think you could represent with this style of lettering? Have a go!

MUSIC





